


My Body Is Special (K-2) Curriculum

Students learn rules to help protect themselves from unsafe situations and touches. They also learn body safety concepts to tell a trusted grown-up if unsafe touching happens to them.

Instructions for Facilitators:

- Each thumbnail image is hyperlinked to a PDF version of the worksheet captioned below the image.
- The page numbers correspond to that particular worksheet in the curriculum binder.
- If additional adaptations of curriculum materials are needed, please contact the Education Coordinator at (808) 535-7600.

Lesson 1: My Body Belongs to Me




<section-header><section-header><section-header><text><text><text><text>

My Body is Special – Here is a picture of me! (pg. 57)

My First Safety Rule (pg. 61, 63, 65)

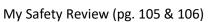
None	Name.
I Can Be Safe!	I Can Be Safe!
Directions: Trace the letters	My body belongs to
My body beings to	Your body belongs to
	I can keep my body
nor uosy beings to	No one should touch my unless it's to
If someone touches my private parts and it is NOT to keep me healthy I can	keep me
sy <u>NO</u> , or <u>AMAY</u> , <u>TELL</u> an addit	WORD BOX (WII IN BY MARA MANA) QAFE ME PREVATE PARTS YOU HEALTHY
	There things I can do to adv yours are:
Can Be Safe! (v.1) (pg. 69)	I Can Be Safe! (v. 2) (pg. 71)

Lesson 2: I Don't Keep Secrets about Touching



Lesson 3: I Know the Safety Rules and How to Get Help

\$an	e
	My Safety Review
	Safety Rule #1
	No one should touch my
	unless it's to keep me
	WORD BOX PRIVATE PARTS HEALTHY SECRET
	HOMIE MEIS HEALIM SECKEI
	Safety Rule #2
	No one should ask me to keep a
IN NUMBER OF CONTRACTOR	about touching.
	(Contrast on ball)
10.0	Kompyress-bed frade





My Body Is Special Word Search (pg. 115)